

Spring 2021

ADVANCED TOPICS IN COMPUTER VISION

Atlas Wang Assistant Professor, The University of Texas at Austin

Visual Informatics Group@UT Austin https://vita-group.github.io/



Basics: Why GAN and what it is?

- The Optimization Problem of GANs
- How to Train GANs: An Odyssey

How to Evaluate GANs?

An Application Tour of GANs

Summary and Open Challenges

Outline



Basics: Why GAN and what it is?

Generative vs. Discriminative Models

- Given a distribution of inputs X and labels Y
 - Discriminative: model the conditional distribution $P(Y \mid X)$.
 - Generative networks model the joint distribution *P(X, Y)*.
- If the model understands the joint distribution *P(X,Y)*, then it
 - can calculate P(Y | X) using Bayes rule
 - can perform other tasks like P(X | Y), i.e., generating data from the label (called "conditional generation" in GANs)
 - understands the distribution better than a discriminative model, a scientific philosophy called "analysis by synthesis"

"The analysis of the patterns generated by the world in any modality, with all their naturally occurring complexity and ambiguity, with the goal of reconstructing the processes, objects and events that produced them" - **David Mumford**

Generative vs. Discriminative Models

- Even if you only have X, you can still build a generative model
 - ... making generative modeling amendable to unsupervised/semi-supervised representation learning
 - Not every problem is discriminative, but all problems could be generative!
- However, generative modeling is harder!
 - Map from X to Y is typically many to one
 - Map from *Y* to *X* is typically one to many
 - Dimensionality of *X* typically >> dimensionality of *Y*
 - Hence compared to estimating P(Y | X), the estimation of P(X, Y) usually runs into the "curse of dimensionality"

Setup of Generative Models

Discriminative model: given *n* examples $(x^{(i)}, y^{(i)})$ learn $h: X \to Y$

Generative model: given *n* examples $x^{(i)}$, recover p(x)Maximum-likelihood objective: $\prod_i p_{\theta}(x) = \sum_i \log p_{\theta}(x)$ Generation: Sampling from $p_{\theta}(x)$

Autoregressive Models

Factorize dimension-wise:

 $p(x) = p(x_1)p(x_2|x_1)\dots p(x_n|x_1,\dots,x_{n-1})$

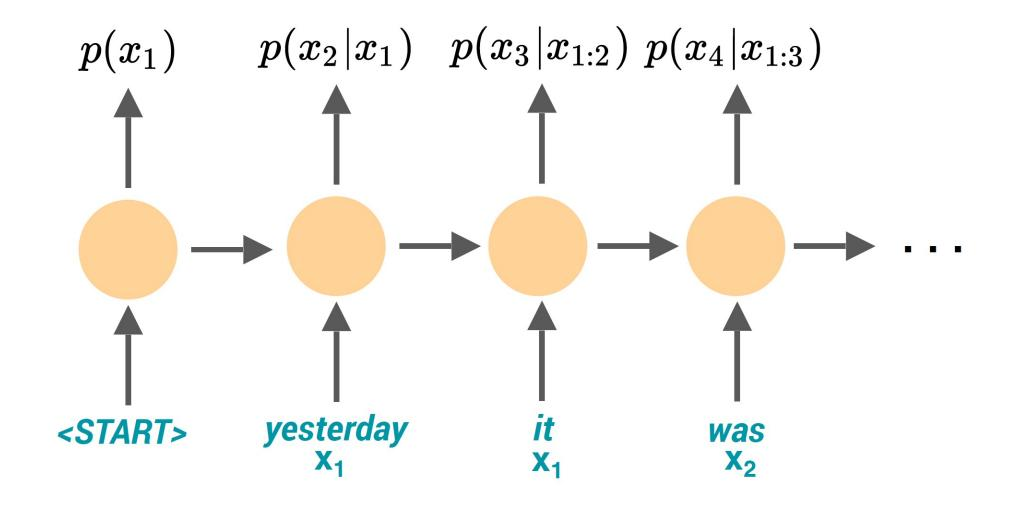
Build a "next-step prediction" model $p(x_n|x_1,\ldots,x_{n-1})$

If x is **discrete**, network outputs a probability for each possible value

If x is **continuous**, network outputs parameters of a simple distribution (e.g. Gaussian mean and variance)... *or just discretize!*

Generation: sample one step at a time, conditioned on all previous steps

RNNs for Autoregressive Language Modeling













PixelRNN (van der Oord et al. 2016)

- Autoregressive RNN over pixels in an image
- Models pixel generation as discrete-value classification (256-way softmax at each step)
- Problems:
 - Sequential generation can be very slow
 - Not even close to the "true" image generating process













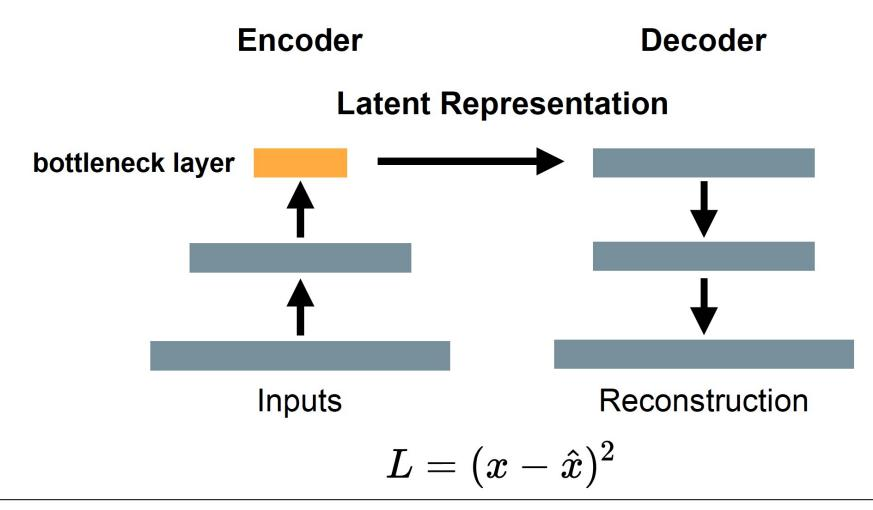








Autoencoders for Representation Learning



Idea: extending compression to implicit generative modeling, which allows for sampling!

Variational Autoencoders (VAEs)


 $\log p(X) = \log \int_{Z} p(X, Z)$ $= \log \int_{Z} p(X, Z) \frac{q(Z)}{q(Z)}$ $= \log \left(\mathbb{E}_{q} \left[\frac{p(X, Z)}{q(Z)} \right] \right)$ $\geq \mathbb{E}_{q} \left[\log \frac{p(X, Z)}{q(Z)} \right]$ $= \mathbb{E}_{q} \left[\log p(X, Z) \right] + H[Z]$


- Similar to a typical autoencoder, but allowing for sampling!
 - Goal: generative model of P (X)
 - Loss function: reconstruct inputs X (in probabilistic sense)
 - Encoder models P(Z | X)
 - **Decoder** models *P*(*X* / *Z*)
 - Hidden representation *Z* is to be learned by the model
 - We encourage the marginal distribution over Z to match a prior Q(Z) (needs to be pre-chosen)
 - <u>During training</u>: generated by encoder
 - During testing: sampled from Q(Z), assuming $E_X P(Z | X) \approx Q(Z)$
- Algorithm: maximizing log P(X)
 - -> maximizing its evidence lower bound (ELBO)
 - can also be re-expressed as minimizing KL(Q(Z) || P(Z | X))
 - VAEs require an analytical understanding of the prior Q(Z)

VAE Results

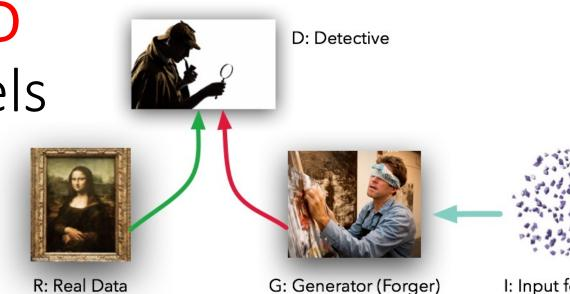
Problems:

- Encoder and decoder's output distributions are typically limited (diagonal-covariance Gaussian or similar)
- This prevents the model from capturing fine details and leads to blurry generations





GANs: NEW WORLD of generative models



GAN (generative adversarial network)

- = two competing modules:
- **G** (generator) + **D** (discriminator)



I: Input for Generator



4.5 years of GAN progress on face generation. arxiv.org/abs/1406.2661 arxiv.org/abs/1511.06434 arxiv.org/abs/1606.07536 arxiv.org/abs/1710.10196 arxiv.org/abs/1812.04948









Donald J. Trump < @realDonaldTrump

You cannot trust CNN! They are FAKE!!!





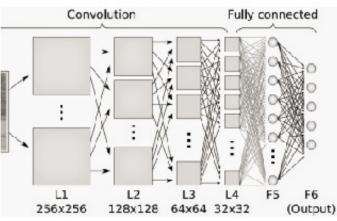
11:07 AM - 21 Nov 2017

5 364 **13** 8K **9** 2K

what people think he's referring to

what he's actually referring to



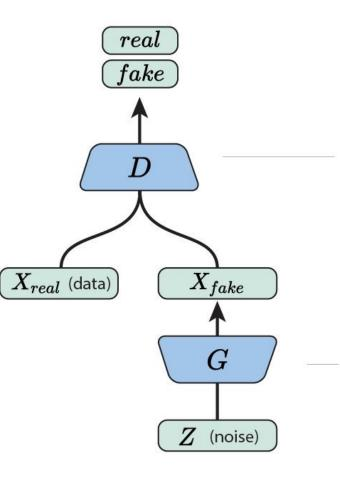


Conceptual Diagram of GANs

Quick Notes:

- Same goal: model P(X) !
- **G** learns *P*(*X* / *Z*)
- **Challenge:** no simple loss function available to measure the divergence
- Solution: learning it, using D !
 - From the perspective of the G, D is like an adaptive loss function
 - In most applications, **D** is an auxiliary and thrown away after training; only **G** is wanted

Generative Adversarial Networks (GANs) are a way to make a generative model by having two neural networks compete with each other.



The **discriminator** tries to distinguish genuine data from forgeries created by the generator.

The **generator** turns random noise into immitations of the data, in an attempt to fool the discriminator.

GANs versus VAEs

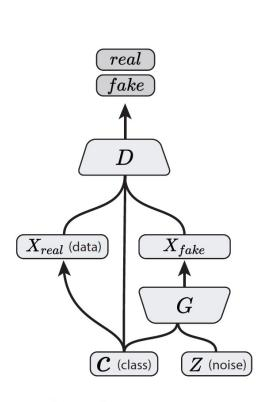
- GANs minimize the divergence between the generated distribution and an unknown target distribution, in an actor-critic fashion
- Noisy, difficult and notoriously unstable optimization
- GANs only require the "black box" ability to sample from a prior
- GANs produce "sharper" results while VAE results are often blurry

- VAEs minimize a bound on the divergence between the generated distribution and a prespecified target distribution
- Faster, reliable and theoretically justified optimization
- VAEs needs know the prior form as "white box"
- VAEs learn an encoder-decoder pair but GANs do not (or only decoder...)

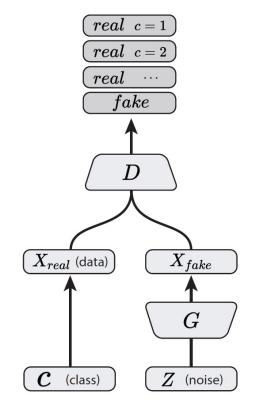
GANs are Implicit Probabilistic Models

- Generator implicitly learns a target distribution P(X), but has no explicit specification of the density function, which is different from VAEs
- Generator models P(X | Z), and the implicitly learned distribution is defined naturally in terms of a sampling procedure: sampling from P(X) by drawing samples from P(Z) as input
 - If Z is a random noise: **noise-to-image GAN**
 - If Z is another natural image: image-to-image GAN
- It is not easy to marginalize over all Z and to calculate E_Z P(X | Z) explicitly
 - If you really want the explicit likelihood estimation: Bayesian GAN (extra MC sampling), flow-GAN (flow-based generator), etc.

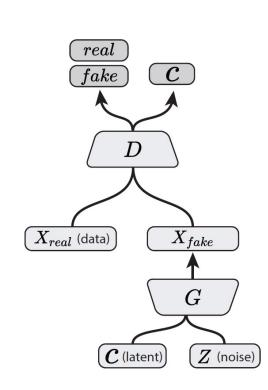
From Unsupervised to Supervised: Conditional GAN and Beyond



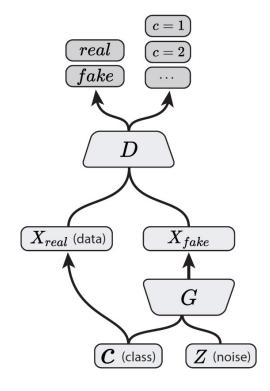
Conditional GAN (Mirza & Osindero, 2014)



Semi-Supervised GAN (Odena, 2016; Salimans, et al., 2016)



InfoGAN (Chen, et al., 2016)



AC-GAN (Present Work)



The Optimization Problem of GANs

Formulation: Min-Max Game

A GAN is defined by the following min-max game

$$\min_{G} \max_{D} V(D,G) = \mathbb{E}_X \log D(X) + \mathbb{E}_Z \log(1 - D(G(Z)))$$

Min-Max Optimal Discriminator

What is the optimal discriminator?

$$egin{aligned} f &:= \mathbb{E}_{X \sim P_D} \log D(X) + \mathbb{E}_{X \sim P_G} \log(1 - D(X)) \ &= \int_X \left[P_D(X) \log D(X) + P_G(X) \log(1 - D(X))
ight] dX \end{aligned}$$

Assuming we have an ideal function for the discriminator, it can output a different value for every X. So we optimize the following for each X.

$$[P_D(X) \log D(X) + P_G(X) \log(1 - D(X))]$$

Min-Max Optimal Discriminator

$$\frac{\partial f}{\partial D(X)} = \frac{P_D(X)}{D(X)} - \frac{P_G(X)}{1 - D(X)} = 0$$
$$\frac{P_D(X)}{D(X)} = \frac{P_G(X)}{1 - D(X)}$$
$$(1 - D(X))P_D(X) = D(X)P_G(X)$$
$$D(X) = \frac{P_D(X)}{P_G(X) + P_D(X)}$$

What does the optimal discriminator look like?

$$f := \mathbb{E}_{X \sim P_D} \log D(X) + \mathbb{E}_{X \sim P_G} \log(1 - D(X))$$

= $\mathbb{E}_{P_D} \log \frac{P_D(X)}{P_G(X) + P_D(X)} + \mathbb{E}_{P_G} \log \frac{P_G(X)}{P_G(X) + P_D(X)}$
= $\mathbb{E}_{P_D} \log \frac{P_D(X)}{2m(X)} + \mathbb{E}_{P_G} \log \frac{P_G(X)}{2m(X)}$
= $\mathbb{E}_{P_D} \log \frac{P_D(X)}{m(X)} + \mathbb{E}_{P_G} \log \frac{P_G(X)}{m(X)} - \log 4$
= $KL(P_D || m) + KL(P_G || m) - \log 4$
= $2 \left(\frac{1}{2} KL(P_D || m) + \frac{1}{2} KL(P_G || m) \right) - \log 4$
 $m(X) := \frac{P_D(X) + P_G(X)}{2}$

Jensen-Shannon Divergence

- The optimal discriminator will minimize the Jensen-Shannon divergence between the real and generated distributions
 - JS divergence is the averaged KL between A / B and their "averaged distribution"
 - This is called "virtual training criterion", minimized if and only if $P_D = P_G$

$$J = \min_{G} 2JSD(P_{D} || P_{G}) - \log 4$$
$$JSD(A || B) := \frac{1}{2} KL(A || \frac{A + B}{2}) + \frac{1}{2} KL(B || \frac{A + B}{2})$$

Remark:

An optimally trained **D** just calculates the JS divergence ... but a **real D** calculates something much more complicated, e.g., "perceptual distance"...

- P_D = P_G makes a minimax **stationary point**!
 - If the generated data exactly matches the real data, **D** should output 0.5 for all inputs.
 - If **D** outputs 0.5 for all inputs, the gradient to the generator is flat, so the generated distribution has no reason to change.

Stationary point might not be stable point

- The "optimal" GAN solution might be difficult to reach, but easy to slip away ...
- If the generated data is near the real, the discriminator outputs might be arbitrarily large
 - Even when real data and generated data are separated by some minimal distance, a discriminator with unlimited capacity can still assign an arbitrarily large distance between these distributions.
 - Motivating: gradient penalty, Lipchitz constraint, Wasserstein loss ... (later this talk)
- Generator may "overshoot" some values or "oscillate" around an optimum a notorious behavior in minimax optimization
 - Whether those oscillations converge or not depends on training details
 - GAN training can be very sensitive to hyperparameters

Challenge of Minimax Optimization

- The hard part is that both generator and discriminator need to be trained simultaneously to hit "moving targets"
 - Ideally: assuming optimal discriminator at any time
 - **Practically:** never going to happen!
 - If the discriminator is under-trained, it provides incorrect information to the generator
 - If the discriminator is over-trained, there is nothing local that a generator can do to marginally improve
 - The correct discriminator changes during training
- Significant research on techniques, tricks, modifications, etc. to help stabilize training
- Our recent work: solve minimax optimization using meta learning/learning to optimize



How to Train GANs: An Odyssey

GAN training: Scaling up & Stabilizing



- Backbone algorithm: gradient ascent & descent
- Often combining many techniques to work well
- As of now, no silver-bullet to kill all training
- Getting better every year
- a) Controlling gradient & Improving loss smoothness
- b) Breaking end-to-end learning into progressive training
- c) Finding better architectures
- d) Other improved techniques and tricks

• Gradient descent GAN optimization is locally stable (2017)

$$\ell_{\boldsymbol{G}} = \ell_{\boldsymbol{G},\boldsymbol{0}} + \eta \|\nabla \ell_{\boldsymbol{D}}\|^2$$

- Gradient of the discriminator is how fast discriminator can improve
- If generator makes improvement, but discriminator gradient is large, discriminator can undo that improvement by minimax

• Deep Regret Analytic Generative Adversarial Networks (2017)

$$\lambda \cdot \mathbb{E}_{x \sim P_{real}, \delta \sim N_d(0, cI)} \left[\left\| \nabla_{\mathbf{x}} D_{\theta}(x + \delta) \right\| - k \right]^2$$

- New penalty to minimize the norm of the gradient in a region around real data
- That makes a function smoother
 - Smoothening in a random region around real data to smooth the discriminator

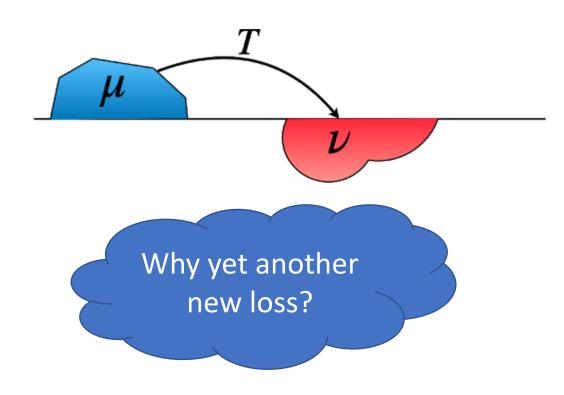
• Energy-based GAN/Hinge Loss (2017)

$$L_D = \mathbb{E}_X D(X) + \mathbb{E}_Z [m - D(G(Z))]^+$$

$$L_G = D(G(z))$$

- Simplify the loss function, removing powers and exponents
- No longer easily described using JS divergence or something similar
- Gradients are neither squashed nor exploding

• Wasserstein GAN (2017)



K-L Divergence: $KL(p||q) = \int_{x} p(x) \log \frac{p(x)}{q(x)}$

- Real data is a point mass at 0
- \blacksquare Generated data is a point mass at θ

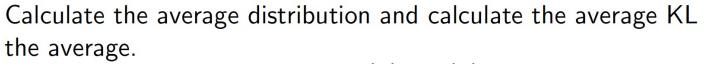
• If
$$\theta \neq 0$$
, $p(0) \log \frac{p(0)}{q(0)} = 1\frac{1}{0} = \infty$

• If
$$\theta = 0$$
, $1 \log \frac{1}{1} = 0$

Not differentiable w.r.t. θ

JS Divergence:

• Wasserstein GAN (2017)



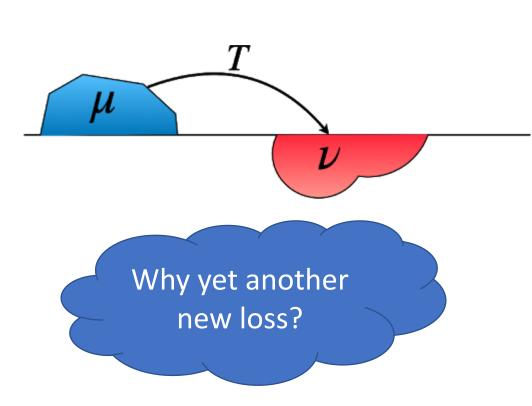
$$m(x) = \frac{p(x) + q(x)}{2}$$
$$JS(p||q)$$

- Real data is a point mass at 0
- \blacksquare Generated data is a point mass at θ

If
$$\theta \neq 0$$
, $\frac{1}{2} \left[1 \log \frac{1}{0.5} + 1 \log \frac{1}{0.5} \right] = \log 4$

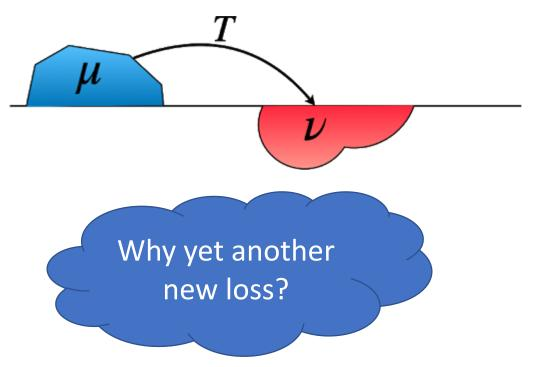
• If $\theta = 0$, $\frac{1}{2} \left[1 \log \frac{1}{1} + 1 \log \frac{1}{1} \right] = 0$

Not differentiable w.r.t. θ



• Wasserstein GAN (2017)

Wasserstein Distance:



Calculate the mass times the distance in one dimension

 $W(\mathbb{P}_r, \mathbb{P}_g) = \inf_{\gamma \in \Pi(\mathbb{P}_r, \mathbb{P}_g)} \mathbb{E}_{(x,y) \sim \gamma} \left[\|x - y\| \right]$

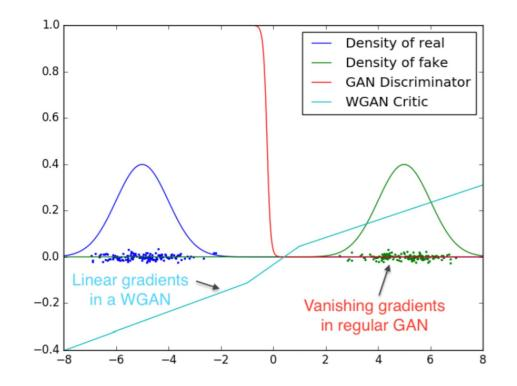
- Real data is a point mass at 0
- \blacksquare Generated data is a point mass at θ
- EM is $|\theta|$
- **Differentiable w.r.t.** θ !

- In general: Wasserstein metric provides a smooth measure, that stabilizes gradient descent
- Intractable -> Using Kantorovich-Rubinstein duality:

$$L_D = \mathbb{E}_X D(X) - \mathbb{E}_Z D(G(Z))$$

 $L_G = \mathbb{E}_Z D(G(Z))$

- Further simplified and theoretically grounded.
- Calculating using a dual method needs constrain the Lipschitz of discriminator
 - Initially, clipping weights to some value -> but often leading to poor discriminators



• Wasserstein GAN + Gradient Penalty (2017)

 $L = \mathbb{E}_{X}(D(X)) - \mathbb{E}_{Z}(D(G(Z)) + \lambda \mathbb{E}_{X'} (\|\nabla D(X')\|_{2} - 1)^{2})$

- Property: A differentiable function is 1-Lipschtiz if and only if it has gradients with norm at most 1 everywhere
- Propose a better alternative of constraining the Lipschitz
- Scale up WGAN to much deeper G, e.g., ResNet-101
- Spectral Normalization GAN (2018)
 - Lipschitz of an MLP can be upper bounded by product of each layer's spectral norm
 - ... and each layer's Lipschitz approximated by power iteration

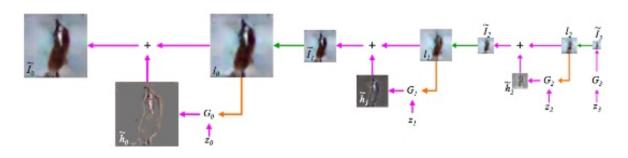
$$\sigma(A) := \max_{h:h\neq 0} \frac{\|Ah\|_2}{\|h\|_2} = \max_{\|h\|_2 \le 1} \|Ah\|_2$$

ch $\|f\|_{\text{Lip}} \le \prod_{l=1}^{L+1} \sigma(W^l)$

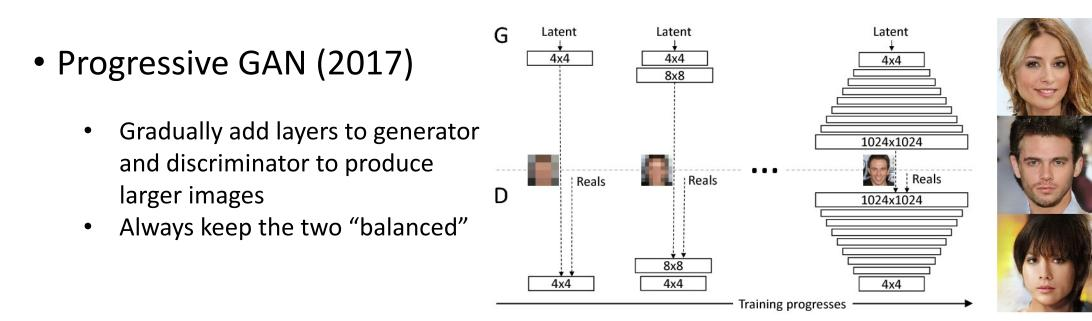
 $\bar{W}_{\rm SN}(W) := W/\sigma(W)$

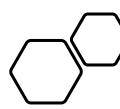
Progressive Training

• Laplacian GAN (2014)



- The first GAN block generates small, blurry image
- ... following by conditional GAN blocks, sharpening and enlarging image slightly
- Repeat until desired size. Training is simplified/more stable.





Finding better architectures

P SOTA for Neural Architecture Search on CIFAR-10 image generation

"Are	TASK	DATASET	MODEL	METRIC NAME	METRIC VALUE	global rank
arge	Image Generation	CIFAR-10	AutoGAN	Inception score	8.55	# 3
"	Image Generation	CIFAR-10	AutoGAN	FID	12.42	# 2
"A	Neural Architecture Search	CIFAR-10 image generation	AutoGAN	FID	12.42	#1 e sample
orma	Neural Architecture Search	CIFAR-10 image generation	AutoGAN	Inception score	8.55	# 1

backbone structure matters for GANs too! AutoML could help!
 AutoGAN (ICCV 2019)



Other improved techniques and tricks (1)

Feature Matching (2016)

- Intuition: High-dimensional statistics of generated images should match statistics of real images
- Discriminator produces multidimensional output, a "statistic" of the data, that should be more ۲ stable than scalar-value output (yes or no)
- Generator trained to **minimize** L2 between real and generated data
- $= \|\mathbb{E}_X D(X) \mathbb{E}_Z D(G(Z))\|_2^2$ Discriminator trained to maximize L2 between real and generated data ٠
- Minibatch Discrimination (2016)
 - Discriminator can look at multiple inputs at once and decide if those inputs come from the real or • generated distribution
 - More confident and less noisy than once per time
 - If not, GANs can collapse to a single point

Other improved techniques and tricks (2)

- Historical Weight Averaging (2016)
 - Dampen oscillations by encouraging updates to converge to a mean
 - Dampen oscillations by encouraging updates to converge to a mean Add a decay term that encourages the current parameters to be near a moving average: $\left\| \theta \frac{1}{t} \sum_{i=1}^{t} \theta_i \right\|^2$
- One-sided label smoothing (2016)
 - Label smoothing is a common technique to avoid over-confident predictions/overfitting
 - Smoothening for real targets but not the generated, when training the discriminator
- Virtual Batch Normalization (2016)
 - Batch normalization accelerates convergence, but hard to apply in GANs
 - VBN collects statistics on a fixed batch of real data and use to normalize other data



How to Evaluate GANs?



GAN Evaluation is HARD

- The task of generating realistic-looking images is not as easily quantified as a task like correctly labeling images
- The generator's learned distribution is implicit, and we cannot easily/directly calculate the likelihood of a test set
- So How?
 - Human Evaluation
 - Sampling-based Proxy Methods

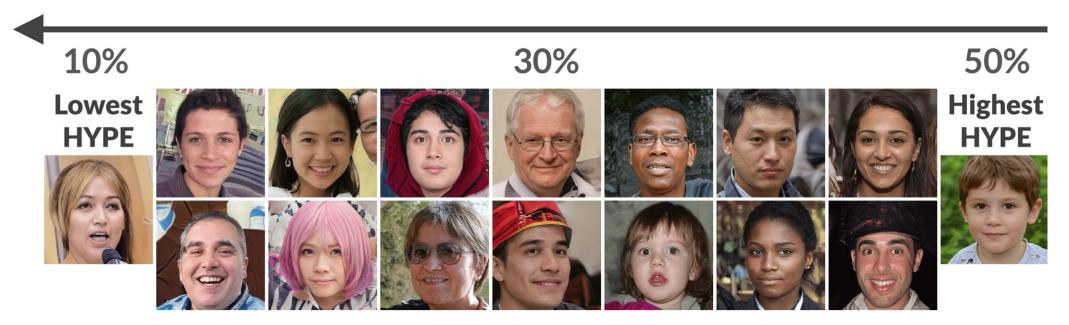


Figure 2: Example images sampled with the truncation trick from StyleGAN trained on F Images on the right exhibit the highest $HYPE_{\infty}$ scores, the highest human perceptual fidelity.

"HYPE: A Benchmark for Human eYe Perceptual Evaluation of Generative Models", NeurIPS 2019

Human Evaluation

- The most direct answer to the question of whether generated data is "realistic-looking"
 - Expensive, time consuming, and maybe not reproducible
 - But perhaps the only way to claim "groundtruth"

Sampling-based proxy methods

- Quality of generated images: Inception score (IS)
 - Cannot reflect the population-level generation quality, e.g., the overfitting and loss of diversity
 - requires pre-trained perceptual models on specific datasets
- Diversity of generated images: Fréchet Inception Distance (FID)
 - Models the distribution of image features as multivariate Gaussian distribution and computes the distance between the distribution of real and fakes images.
 - FID can detect inter-class mode dropping.
 - But multivariate Gaussian distribution assumption does not hold well on real images, limiting FID's trustworthiness.

Sampling-based proxy methods


• More Fine-Grained Metrics:

- Birthday paradox test (detecting severe mode drop)
- Classification-based metrics (quantifying inter-class mode dropping)
- Black-box diagnosis (detecting intra-class mode collapse)
- Many Aspects remain untouched yet:
 - Novelty of generated images?
 - Are GANs really "memorizing" or "creating", and to what extent?
 - Subtle co-variate shifts
 - Privacy, fairness, etc.



An Application Tour of GANs


CycleGAN: Unpaired Image Translation




Given two image collections, CycleGAN learns to translate an image from one collection to the other, without requiring correspondence between images



















 $zebra \rightarrow horse$







summer Yosemite → winter Yosemite












orange \rightarrow apple



winter Yosemite → summer Yosemite


GAN for Super Resolution: SRGAN/ESRGAN



SRGAN

ESRGAN

Ground Truth



DeOldify: GAN based Image Colorization


Original

Photo: Vladimir Perelman ©

DeOldify



Image Enhancement: EnlightenGAN




Now a standard plugin of Python GIMP toolbox, etc.





Deblurring

Underwater Enhancement

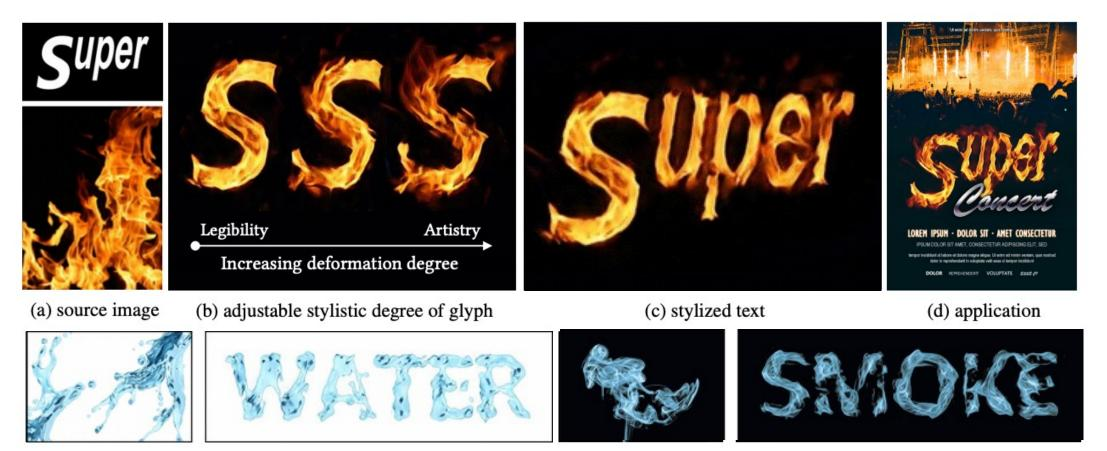






Font Style Transfer and Animation


(e) liquid artistic text rendering



(f) smoke artistic text rendering



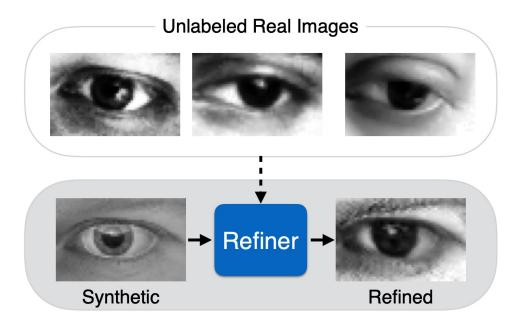
Interactive Image Editing using Sketching




Synthetic Data Generation

ACM MM 2020, "MM-Hand: 3D-Aware Multi-Modal Guided Hand Generative Network for 3D Hand Pose Synthesis"





Non-trainable Modules iscriminato (pose) Contour 3D Pose Embedding Deconvolutional Modules Modality (Contour Map) 0 20 20 20 40 50 60 Encoder Discriminato Convolutional Modules p_s appearance Emage Modality mage Modali MAR-N MAB-Decoder Encoder p_t HPM HPM 6 stage) (1 stage) 3D Pose Embedding Depth Modality (Depth Map) Encoder



CVPR 2017 Best Paper, "Learning from Simulated and Unsupervised Images through Adversarial Training"

"DeepFake"

 A person in an existing image or video is replaced with someone else's likeness, usually by GAN (sometimes autoencoders)






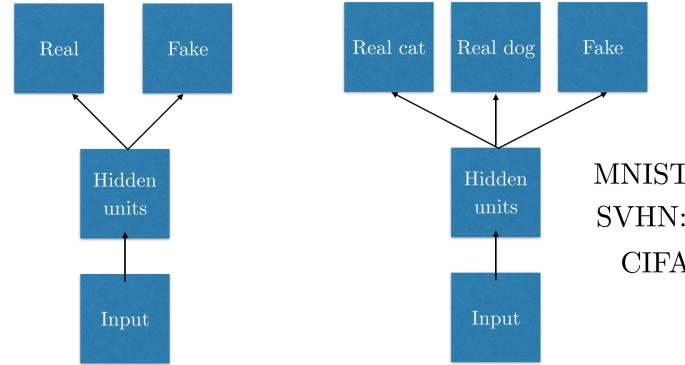
https://github.com/deepfakes/faceswap



GAN Compression for Mobile APPs



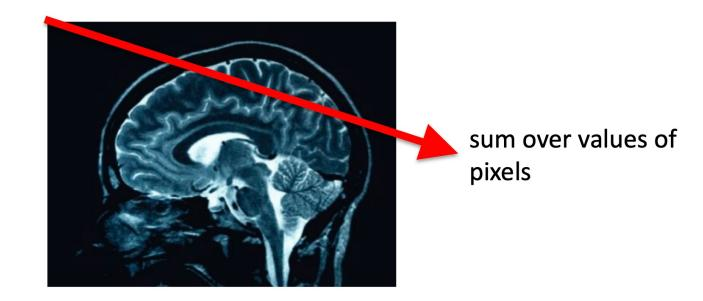
Semi-supervised Learning



MNIST: 100 training labels -> 80 test mistakes SVHN: 1,000 training labels -> 4.3% test error CIFAR-10: 4,000 labels -> 14.4% test error (Dai et al 2017)

GAN can be the "new" image prior too!

• Q1: When do you want to recover some unknown vector by observing linear measurements on its entries?



- Real images are not sparse (except night-time sky).
- But they can be sparse in a known basis , i.e. x["] = D x^{*}
- D can be DCT or Wavelet basis.

Slides credits: Alex Dimakis

GAN can be the "new" image prior too!

 Sparsity in a basis is a decent model for natural images (jpg, mpeg,mp3, based on that)

• Q1: V

But

• D car

obser

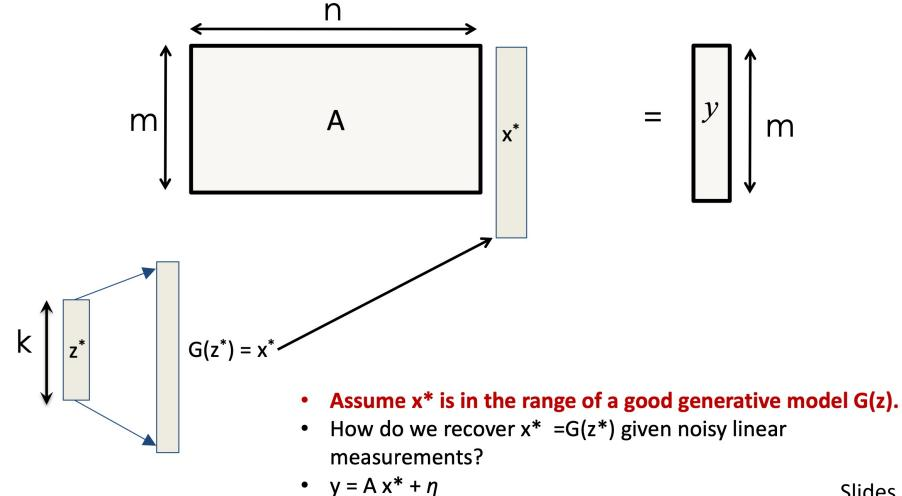
. But now we have much better data driven models for natural images: VAEs and GANs

2. Idea: Take sparsity out of compressed sensing. Replace with GAN

3. Ok. But how to do that?

Slides credits: Alex Dimakis

GAN can be the "new" image prior too!



Slides credits: Alex Dimakis

Data-efficient training of GAN



- Not every domain has unlimited real images!
 - imaging expense, subject type, image quality, privacy, copyright status...
- A few recent attempts differentiable or adaptive **data augmentation** to significantly improve GAN training in limited data regimes
 - Zhao, S., Liu, Z., Lin, J., Zhu, J.-Y., and Han, S. *Differentiable augmentation for data-efficient GAN training*. NeurIPS, 2020.
 - Karras, T., Aittala, M., Hellsten, J., Laine, S., Lehtinen, J., and Aila, T. *Training generative adversarial networks with limited data*. NeurIPS, 2020
- Our contribution is orthogonal: *leveraging the existence of sparse substructure (a.k.a. "lottery ticket hypothesis") as inductive prior*
 - Chen, T., Cheng, Y., Gan, Z., Liu, J., & Wang, Z. (2021). Ultra-Data-Efficient GAN Training: Drawing A Lottery Ticket First, Then Training It Toughly. arXiv preprint arXiv:2103.00397.

Few-Shot Generation

Table 4. **Few-shot generation.** Following the setting in Zhao et al. (2020a), we calculate the FID with 5K samples and the training dataset is adopted as the reference distribution. All transfer learning methods have their pre-trainings from the FFHQ face dataset (Karras et al., 2019), and the StyleGAN2 tickets at 48.80% sparsity level are found and used with all the few-shot datasets.

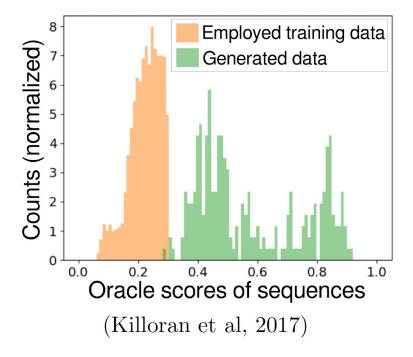


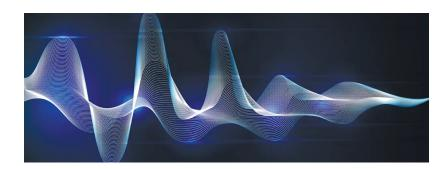
Figure A10. Few-shot generalization results of StyleGAN2 tickets (48.80%) with AdvAug only on 100-shot Obama, Grumpy Cat, Panda,
and AnimalFace datasets, respectively.

-sho	t by (Zhao et al.	AnimalFace		
a	Grumpy Cat	Panda	Cat	Dog
2 0 3	34.20 287.96 34.06 31.22	21.38 331.86 23.20 17.95	54.83 279.48 52.61 47.70	83.04 254.08 82.38 70.46
}	61.97 35.46	90.96 15.94	95.75 54.02	164.54 72.47
))	56.81 31.02	82.45 14.75	85.92 47.40	153.90 68.28

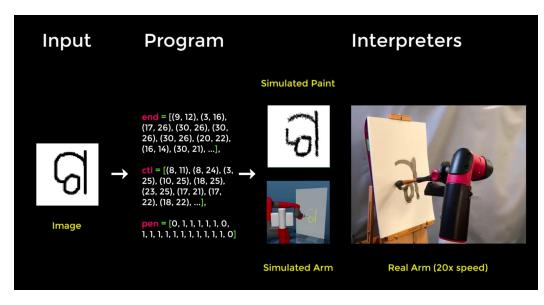
Emerging non-image applications

Designing DNA to optimize protein binding





Text-to-Speech (TTS)



Program Synthesis and RL

Summary & Take-Home Messages

- **Good:** GANs can produce awesome, crisp results for many problems
- **Bad:** GANs have stability issues and many open theoretical questions
- Ugly: Many ad-hoc tricks and modifications to get GANs to work correctly

The Rising Field Welcomes YOU!





The University of Texas at Austin Electrical and Computer Engineering Cockrell School of Engineering